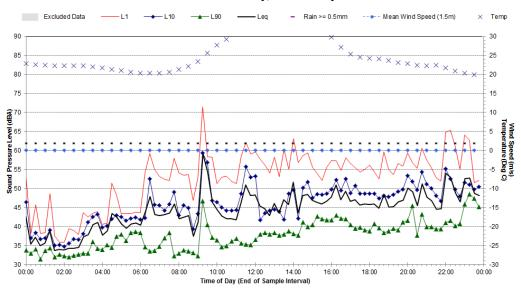
Appendix C4
Statistical Ambient Noise Levels – Location L Page 2 of 7

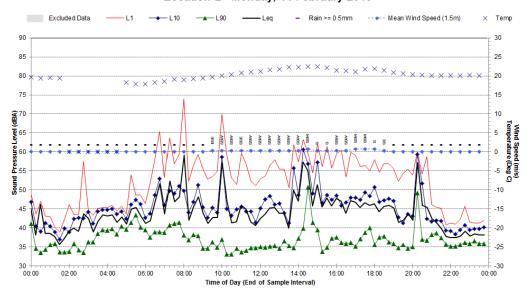
## **Statistical Ambient Noise Levels**

Location L - Sunday, 10 February 2013



#### Statistical Ambient Noise Levels

Location L - Monday, 11 February 2013



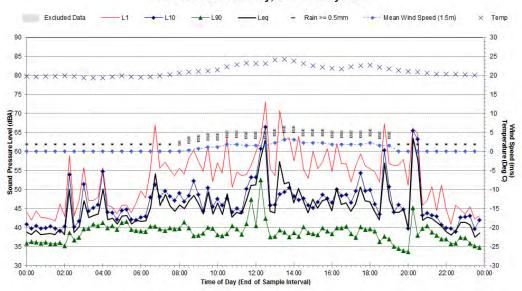
# 2012/2013 ANNUAL ENVIRONMENTAL MANAGEMENT REPORT

Report No. 737/08

Appendix C4
Statistical Ambient Noise Levels – Location L Page 3 of 7

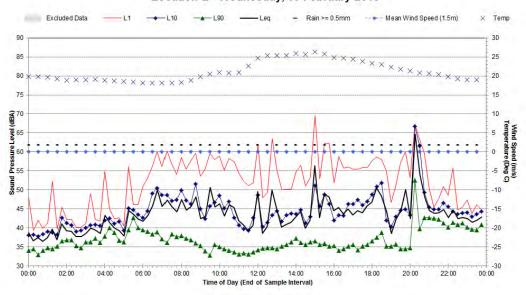
## Statistical Ambient Noise Levels

Location L - Tuesday, 12 February 2013



## Statistical Ambient Noise Levels

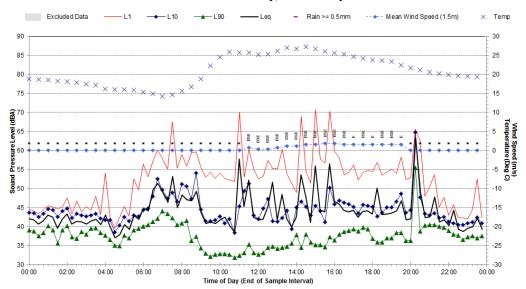
Location L - Wednesday, 13 February 2013



Appendix C4
Statistical Ambient Noise Levels – Location L Page 4 of 7

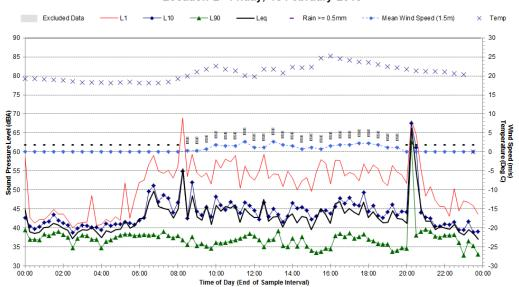
## **Statistical Ambient Noise Levels**

Location L - Thursday, 14 February 2013



#### Statistical Ambient Noise Levels

Location L - Friday, 15 February 2013

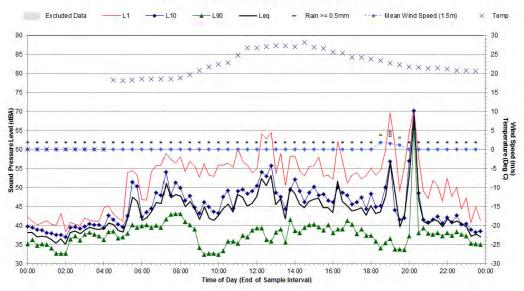


Report No. 737/08

Appendix C4
Statistical Ambient Noise Levels – Location L Page 5 of 7

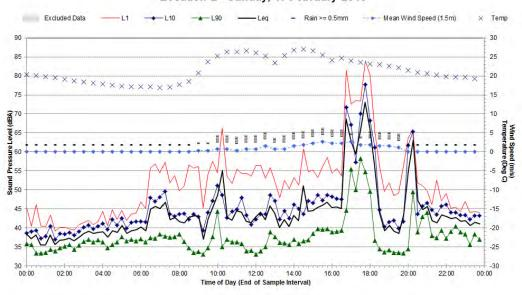
## Statistical Ambient Noise Levels

Location L - Saturday, 16 February 2013



## Statistical Ambient Noise Levels

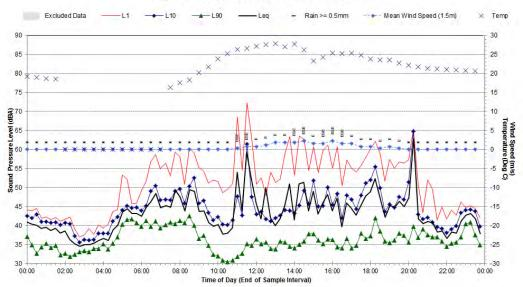
Location L - Sunday, 17 February 2013



Appendix C4
Statistical Ambient Noise Levels – Location L Page 6 of 7

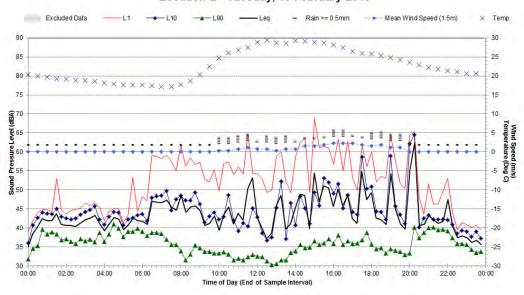
## Statistical Ambient Noise Levels

Location L - Monday, 18 February 2013



#### Statistical Ambient Noise Levels

Location L - Tuesday, 19 February 2013





# 2012/2013 ANNUAL ENVIRONMENTAL MANAGEMENT REPORT

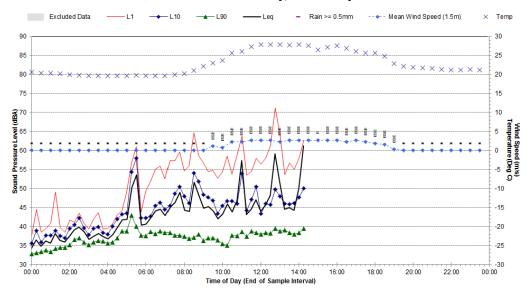
Report No. 737/08

## Appendix C4

Statistical Ambient Noise Levels - Location L Page 7 of 7

## **Statistical Ambient Noise Levels**

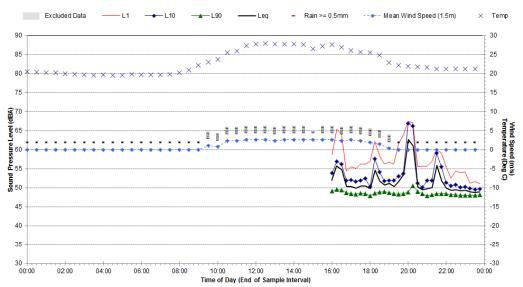
Location L - Wednesday, 20 February 2013



Appendix C5
Statistical Ambient Noise Levels – Location D Page 1 of 7

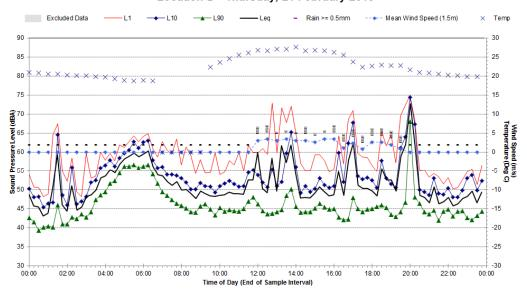
## Statistical Ambient Noise Levels

Location D - Wednesday, 20 February 2013



#### Statistical Ambient Noise Levels

Location D - Thursday, 21 February 2013

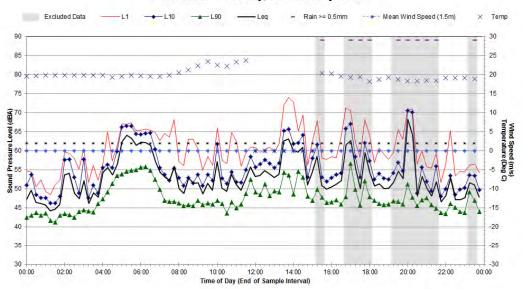


Report No. 737/08

Appendix C5 Statistical Ambient Noise Levels – Location D Page 2 of 7

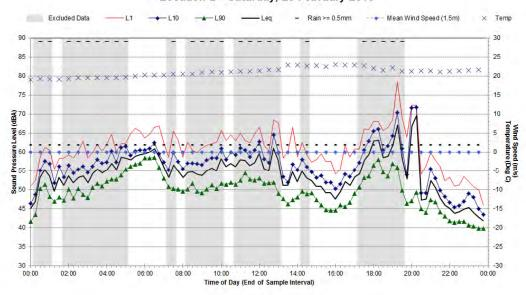
## Statistical Ambient Noise Levels

Location D - Friday, 22 February 2013



#### Statistical Ambient Noise Levels

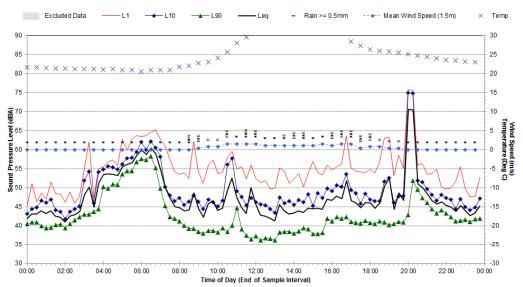
Location D - Saturday, 23 February 2013



Appendix C5
Statistical Ambient Noise Levels – Location D Page 3 of 7

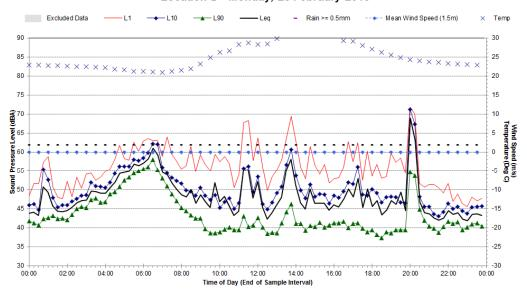
## Statistical Ambient Noise Levels

Location D - Sunday, 24 February 2013



#### Statistical Ambient Noise Levels

Location D - Monday, 25 February 2013



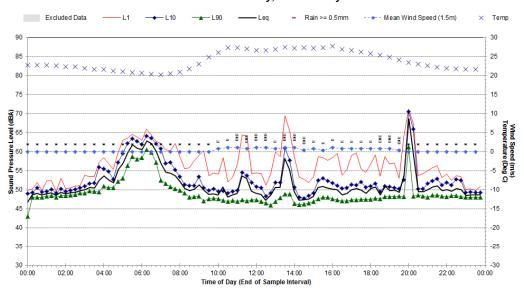
# 2012/2013 ANNUAL ENVIRONMENTAL MANAGEMENT REPORT

Report No. 737/08

Appendix C5
Statistical Ambient Noise Levels – Location D Page 4 of 7

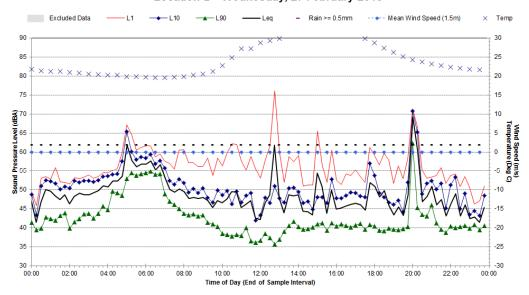
## **Statistical Ambient Noise Levels**

Location D - Tuesday, 26 February 2013



#### Statistical Ambient Noise Levels

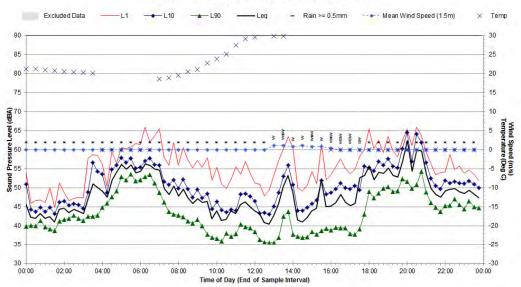
Location D - Wednesday, 27 February 2013



Appendix C5
Statistical Ambient Noise Levels – Location D Page 5 of 7

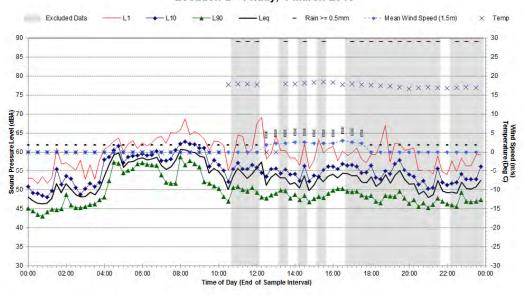
# Statistical Ambient Noise Levels

Location D - Thursday, 28 February 2013



## Statistical Ambient Noise Levels

Location D - Friday, 1 March 2013



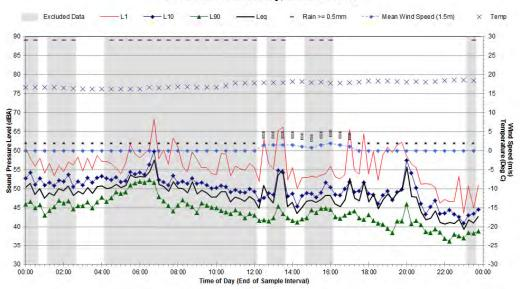


Report No. 737/08

#### Appendix C5 Statistical Ambient Noise Levels – Location D Page 6 of 7

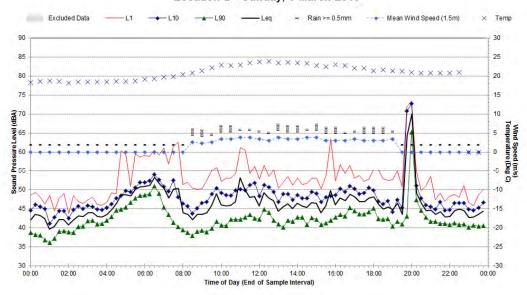
## Statistical Ambient Noise Levels

Location D - Saturday, 2 March 2013



## Statistical Ambient Noise Levels

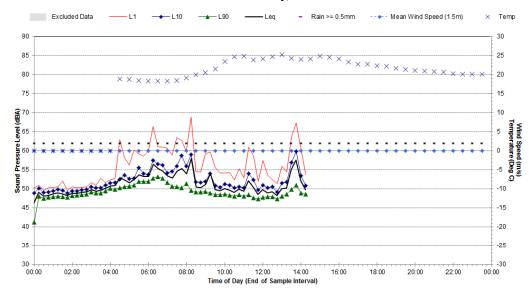
Location D - Sunday, 3 March 2013



Appendix C5
Statistical Ambient Noise Levels – Location D Page 7 of 7

## **Statistical Ambient Noise Levels**

Location D - Monday, 4 March 2013





## **DONALDSON COAL PTY LTD**

Abel Underground Coal Mine Appendix 6

2012/2013 ANNUAL ENVIRONMENTAL **MANAGEMENT REPORT** 

Report No. 737/08

This page has intentionally been left blank